SHORT COMMUNICATION

Nano TiO₂@KSF as a high-efficient catalyst for solvent-free synthesis of *Bis*coumarin derivatives

Masoud Mohammadi Zeydi 1,*, Nosratollah Mahmoodi 2

¹Department of Organic Chemistry, University of Guilan, Rasht, Iran. ²Department of Organic Chemistry, Faculty of Sciences, University of Guilan, Rasht, Iran.

Received 21 October 2015; revised 16 January 2016; accepted 30 January 2016; available online 08 May 2016

ABSTRACT: An efficient, simple and convenient route is described for the synthesis of biscoumarin (3,3'-(arylmethylene)bis(4-hydroxy-2H-chromen-2-one)) by using recyclable catalyst TiO₂@KSF. In this procedure, we synthesize a biscoumarin derivative via the three multi-component reactions (3MCRs) of two equivalent 4-hydroxycoumarin with one equivalent of various aromatic aldehydes in the presence of 20 mg nano TiO₂@KSF as homogeneous catalyst under solvent-free conditions at 100 °C for the convinced reaction times (8–15 min). The advantages of this protocol towards the synthesis of biscoumarin derivatives are: a) use of solvent-free conditions, b) inexpensive catalyst, c) using commercially available precursors, d) reusability of TiO₂@KSF up to four cycles without much loss in reactivity, e) simple work-up, f) high yields of pure products, g) short reaction times. The structure of all biscoumarin derivatives were confirmed by M.p., TLC, FT-IR, ¹H NMR spectra and were compared with reliable references.

Keywords: Aromatic aldehydes; Biscoumarins; Nano TiO,@KSF; Solvent-free conditions; 4-Hydroxycoumarin.

How to cite this article

Mohammadi Zeydi M, Mahmoodi NO. Nano $TiO_2@KSF$ as a High-efficient Catalyst for Solvent-Free Synthesis of Biscoumarin Derivatives. 2016; 7(2): 174-180. DOI: 10.7508/ijnd.2016.02.010

INTRODUCTION

Biscoumarin and coumarin derivatives are a heterocyclic moiety that is found in many natural compounds [1]. Biscoumarin derivatives are distinguished derivatives of coumarin which are widely found in the bioactive metabolites of terrestrial and marine organisms [2,3]. Biscoumarins and coumarin derivatives possess various biological activities such as anticancer [4], antioxidant [5], antibacterial [6], cytotoxic [7] and anti-HIV agents [8]. One of the most used methods in synthesis of biscoumarin involves reaction of aldehyde derivatives with 4-hydroxycoumarin derivatives. A survey in literature showed that there are many protocols in preparation of biscoumarins that have used different homogenous and heterogeneous

*Corresponding Author: Masoud Mohammadi Zeydi Email: zedi.65@gmail.com

Tel.: (+98) 1154392281; Fax: (+98) 133336706

catalysts and different reaction conditions, for example nickel nanoparticles [9], n-dodecylbenzene sulfonic acid (DBSA) [10], nano silica chloride [11], tetrabutylammonium bromide (TBAB) [12], [MIM(CH₂)₄SO₃H][HSO₄] [13], I₂ [14], Phosphotungstic $B(HSO_4)_3$ [16], $TiO_{2}/SO_{4}^{2}[17],$ acid [15], methanesulfonic acid [18], sodium dodecyl sulfate (SDS) [19], cellulose sulfonic acid [20], Ru@imine-Z [21]. Although all of them are useful and valuable, however many of these protocols suffer from low yields of products, long reaction times, nonrecyclable catalyst, and harmful and corrosive solvents. Therefore, the development of simple, clean, high yielding and environmentally friendly approaches to the synthesize this compound are important tasks for an organic chemist. During the course of our studies towards the development of new routes to the synthesis of heterocyclic

compounds [22-31] here, we report a new and efficient synthesis of *bis*coumarins in the presence of premade nano-TiO₂@KSF as a solid catalyst under solvent-free conditions (Fig. 1).

EXPERIMENTAL

Material and Instruments

All commercially available chemicals were obtained from Merck and used without further purification. FT-IR spectra were recorded on Shimadzu IR-470 spectrophotometer. ¹H NMR spectra were determined on a Bruker Advance DRX-400 MHz spectrometer using TMS as the internal standard and CHCl₃ as solvent. The scanning electron microscope (SEM, model Sigma-IJMA) was used to characterize the nano-TiO₂@KSF.

Preparation of nano TiO,@KSF

Catalyst was prepared according to the reported literature [32] with some modifications. A mixture of

1.5 g of montmorillonite, 9.37 mL of AcOH and 5 mL titanium (IV) isopropoxide was stirred at r.t. then, 106 mL deionized water added slowly to the mixture. After 30 minutes a clear solution was formed. The mixture was stirred in an oil bath (100 °C) until a gel formed. The solution was filtered, washed with EtOH and dried at 80 °C for 4h to yield a gray powder (1 g, 66%). The catalyst was characterized by IR spectra (Fig. 2) and TEM image (Fig. 2).

General procedure for preparation of biscoumarins 3a-j

A mixture of 4-hedroxycoumarin (2 mmol), aldehyde (1 mmol) and TiO₂@KSF (20 mg) was stirred at 100 °C under solvent-free condition. The progress of the reaction was monitored using a thin layer chromatography (TLC) (petroleum ether: EtOAc 3:1). After completion of the reaction, EtOH (10 mL) was added to the mixture to dissolve a product, at this stage the catalyst removed by filtration.

Fig. 1: Synthesis of biscoumarins at the presence nano-TiO2@KSF in solvent free-condition.

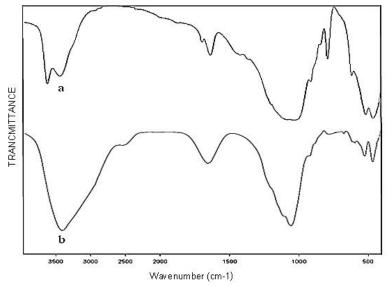


Fig. 2: FT-IR spectra of natural nontmorillonite (a), nano-TiQ@ksf (b).

The product obtained by evaporation EtOH under reduced pressure as pure solid without further purification.

RESULTS AND DISCUSSION

Primary, the solid catalyst nano-TiO₂@KSF was characterized by FT-IR spectra and TEM technique. The FT-IR spectra of natural montmorillonite (Fig. 2a), nano-TiO₂@KSF (Fig. 2b) are shown. These spectra revealed that, nano-TiO₂@KSF formation was confirmed, as a result of Ti–OH strong vibration at 3400 cm⁻¹, H–O–H bending vibration at 1654 cm⁻¹. The SEM images of nano-TiO₂@KSF (Fig. 3) show that TiO₂-nanoparticles have been supported on the KSF. The XRD patterns of titanium (Fig. 4) and nano-TiO₂@KSF (Fig. 5) indicate the diffraction peaks at 2 = 26°, 36°-39°, 48° and 54° that confirmed translocation of Ti on KSF surface. Following our prior efforts in the design and click synthesis of heterocyclic compounds here,

we introduce nano TiO₂@KSF as an efficient catalyst in preparation of *bis*coumarins under solvent-free condition in high yields and short reaction time with high purity.

In order to obtain the optimum reaction conditions in preparation of *bis*coumarins, the reaction of 2 mmol 4-hydroxycoumarin and 1mmol benzaldehyde was selected as a typical reaction and different conditions such as amount of catalyst, temperature of reaction and type of the solvent were studied. In Table 1, yield and time of the model reaction are investigated in the presence of 20 mg of nanoTiO₂@KSF in some solvents such as CHCl₃, H₂O, EtOH, also in solvent-free condition at different temperatures. According to Table 1 for entries 1-4 performing the model reaction *e.g.* at room temperature for solvents and solvent-free conditions led to the low yield of product. Increasing the temperature of reactions improved the yield and time

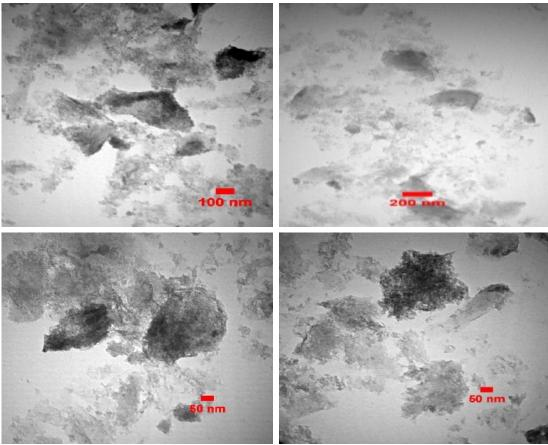
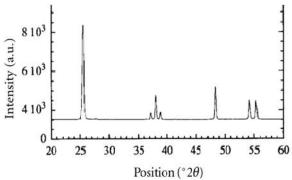


Fig. 3: Images of nano-TiO₂@KSF using electronic microscopic (TEM).



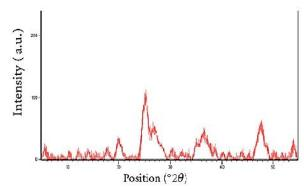


Fig. 4: X-ray diffraction spectrum of catalyst titanium

Fig. 5: X-ray diffraction spectrum of catalyst TiO,@ KSF

Table 1: The results of using different promoter in solvent-free synthesis of 3a.

Entry	Solvent	Temperature (°C)	Time (min)	Yield %
	•	r.t.	50	25
1	$CHCl_3$	35	35	45
		reflux	50 35 20 35 30 20 35 20 20 35 20 20	60
2	H ₂ O	r.t.	35	25
		70	30	30
		reflux	20	55
		r.t.	35	60
3	EtOH	70	20	70
		reflux	20	85
4	solvent free	r.t.	35	60
		70	20	75
		100	10	98

of reaction. Moreover, under reflux condition the product obtained at high yield and short reaction time. However, entry 4 indicates that the highest yield and shorter reaction time could be obtained under solvent-free condition at $100\,^{\circ}\text{C}$.

In addition, the amount of catalyst was investigated (Table 2). Entry 1 indicated that the model reaction was not completed in absence of catalyst even within 10 min. Entries 2-5 showed that, increasing the amount of catalyst from 5 to 20 mg significantly improved the yield of products. However, entry 7 indicates that the yield of product decreased by increasing the amount of catalyst from 25 to 30 mg.

In order to study the recyclability of catalyst, nanoTiO₂@KSF was separated from the reaction mixture and was washed with EtOH, dried in oven and reused. According to Table 3 the efficiency of nanoTiO₂@KSF almost remained constant even after three cycles. These results confirm that the nano-TiO₂@KSF is efficient and a reusable catalyst to synthesize some compounds such as *bis*coumarins 3a-j. These results prompted us to investigate preparation of various *bis*coumarins 3a-j

under optimized reaction conditions. The three multicomponent reactions (3MCRs) of two equivalent of 4-hydroxycoumarin and one equivalent of aromatic aldehydes 2a-j led to preparation of 3a-j in high yields and short reaction times (Table 4). According to Table 4 entries 1, 3 and 10, aldehydes bearing electron withdrawing substituent reacted in shorter reaction time. However, our results revealed that other entries withdrawing or electron releasing substituent had not shown any significant effect on the yield of products. The work-up procedure was rather simple e.g. catalyst was simply removed by addition of hot EtOH to the reaction mixture, filtering the catalyst and collecting a product by evaporation of EtOH.

In order to investigate the efficiency of TiO₂@KSF and optimize reaction condition, we compared our condition with some other reported catalysts for model reaction, 1 mmol 4-hydroxycoumarin with 2 mmol benzaldehyde (Table 5). As it is shown, our condition has the advantageous of shorter reaction time, comparable yield, low amount of catalyst and no use of solvent in comparison to other reported procedures.

Table 2: Effect of amount of TiO2@KSF on the yield of compound 3a

Entry	Catalyst (mg) Temperature (° C)		Time (min)	Yield %	
1	0	100	10	-	
2	5	100	10	55	
3	10	100	10	70	
4	15	100	10	85	
5	20	100	10	98	
6	25	100	10	98	
7	30	100	10	90	
8	20	110	10	98	

Table 3: Recyclability of TiO,@KSF in yield of compound 3a under optimized condition

Entry	Number of cycles	Yield %
1	1	95
2	2	95
3	3	94
4	4	88

Table 4: The reaction of 4-hydroxycoumarin 1 with aryl benzaldehyd 2a-j over TiO2@KSF at solvent-free condition.

Comp. NO.	Aldehyde	Time	Yield (%)	m.p. (°C)	
Comp. NO.		(min)	1 leiu (%) —	Found	Reported [ref]
3a	C ₆ H ₅ CHO	10	98	227-228	227-229 [11]
3b	3-OCH ₃ -C ₆ H ₄ CHO	15	93	235-236	238 [12]
3c	4-NO ₂ -C ₆ H ₄ CHO	8	98	233-235	230-232 [20]
3d	3-NO ₂ -C ₆ H ₄ CHO	12	95	260-262	258-260 [19]
3e	4-Cl-C ₆ H ₄ CHO	10	95	253-105	252-254 [11]
3f	2-Cl-C ₆ H4CHO	12	96	202-205	201-203 [13]
3g	4-CH ₃ C ₆ H ₄ CHO	15	94	249-50	251-253 [19]
3h	4-OH-C ₆ H ₄ CHO	15	95	223-225	224-226 [20]
3i	2-F-C ₆ H ₄ CHO	12	96	218-220	215-217 [17]
3j	2,4-di-Cl-C ₆ H ₃ CHO	8	97	200-203	200-202 [9]

Table 5: Comparison of our results for synthesis of biscoumarins with previously reported data

Entry	Catalyst (amount)	Amount of catalyst	Time (min)	Yield (%)	Condition	Reference
1	Phosphotungstic acid	20mol%	20	93	Water, 80 °C	[15]
2	SDS	20mol%	120	85	water, 60 °C	[19]
3	I_2	25 mol%	17	50	water, reflux	[14]
4	$[TBA]_2[W_6O_{19}]$	0.15 g	5	91	EtOH, reflux	[33]
5	$RuCl_3 \cdot nH_2O$	5 mol%	25	84	water, 80 °C	[11]
6	Cellulose sulfonic acid	0.02 g	120	90	water, reflux	[20]
7	$CoCl_2 \cdot 6H_2O$	10 mol%	2	92	H ₂ O:EtOH, 70 °C	[34]
8	TiO ₂ @KSF	20 mg	10	98	solvent free, 100 °C	this work

CONCLUSIONS

In conclusion, an efficient, simple, practical and easy set-up method to synthesize *bis*coumarins using nanoTiO₂@KSF under solvent free condition was reported.

The products obtained in high yields as pure solid without further purification. Premade nano-TiO₂@KSF is an efficient catalyst for one-pot 3MCRs of *bis*coumarins 3a-j.

ACKNOWLEDGEMENTS

The authors are thankful to Research Council of University of Guilan and Islamic Azad University Tonekabon Branch to support of the work.

REFERENCES

- Takemura T., Kamo T., Sakuno E., Hiradate S., Fujii Y., (2013), Discovery of coumarin as the predominant allelochemical in gliricidiasepium. J. Tropical Forest Science. 25: 268-272.
- Xu X., Hu X., Wang J., (2013), A new synthetic protocol for coumarinamino acid. Beilstein J. Org. Chem. 9: 254-259.
- El Gamal N. G., El Shamy A. R., (2014), Allelopathicimpact of some antioxidants on fusariumsolanica using root rot on fababean (Viciafabae). J. Agricultural Technol. 10: 951-961.
- 4. Talhi O., Schnekenburger M., Panning J., Pinto D. G. C., Fernandes J. A., Almeida Paz F. A., Jacob C., Diederich M., Silva A. M. S., (2014), Bis(4-hydroxy-2H-chromen-2-one): synthesis and effects on leukemic cell lines proliferation and nf-™bregulation. Bioorg. Med. Chem. 22: 3008-3015.
- Hamdi N., Puerta M. C., Valerga P., (2008), Synthesis, structure, antimicrobial and antioxidant investigations of dicoumarol and related compounds. Eur. J. Med. Chem. 43: 2541-2548.
- Petnapapun K., Chavasiri W., Sompornpisut P., (2013), Structure-activity relationships of 3, 3'-phenylmethylene-bis-4-hydroxycoumarins: selective and potent inhibitors of grampositive bacteria. Hin. Pub. Cor. 56: 11-15.
- Kostova I., Manolov I., Momekov G., (2004), Cytotoxic activity of new neodymium (iii) complexes of bis-coumarins. Eur. J. Med. Chem. 39: 765–775.
- Manolov I., Raleva S., GenovaP., Savov A., Froloshka L., Dundarova D., Argirova R., (2006), Antihuman immunodeficiency virus type 1 (HIV-1) activity of rare earth metal complexes of 4-hydroxycoumarins in cell culture. *Bioinorg. Chem. Applic.* Article ID. 71938. 1-7.
- Khurana J. M., VIJ K., (2012), Nickel nanoparticles: A highly efficient catalyst for one-pot synthesis of tetraketones and biscoumarins. J. Chem. Sci. 124: 907-912.
- Pawar B., Shinde V., Chaskar A., (2013), N-dodecylbenzenesulfonic acid (DBSA) as a novel bronsted acid catalyst for the synthesis of bis(indolyl)methanes and bis(4-hydroxyl coumarin-3-yl)methanes in water. Green and Sustainable Chem. 3: 56-60.
- 11. Karimian R., Piri F., Safari A. A., Davarpanah S. J., (2013), One-pot and chemoselective synthesis of *bis*(4-hydroxycoumarin) derivatives catalyzed by nanosilica chloride. *J. Nanostruc. Chem.* 3: 52-57.
- KhuranaJ. M., Kumar S., (2009), Tetrabutylammoniumbromide (TBAB): aneutral and efficient catalyst for the synthesis of biscoumarin and 3,4-dihydropyranoc.chromene derivatives in water and solvent-free conditions. Tetrahedron Lett. 50: 4125-4127.
- Tavakoli-Hoseini N., Heravi M. M., Bamoharram F. F., Davoodnia A., Ghassemzadeh M., (2011), An unexpected

- tetracyclic product isolated during the synthesis of biscoumarins catalyzed by MIM(CH₂)₄SO₃H.HSO₄.: characterization and x-ray crystal structure of 7-(2-hydroxy-4-oxo-4H-chromen-3-yl)-6H,7H-chromeno4,3-b.chromen-6-one. J. Molecular Liquids. 163: 122-127.
- 14. Zareai Z., Khoobi M., Ramazani A., Foroumadi A., Souldozi A., Slepokura K., Lis T., Shafiee A., (2012), Synthesis of functionalized furo3,2-c.coumarins via a one-pot oxidative pseudo three component reaction in poly(ethylene glycol). *Tetrahedron.* 68: 6721-6726.
- Singh P., Kumar P., Katyal A., Kalra R., Dass S. K., Prakash S., Chandra R., (2010), Phosphotungstic acid: an e cient catalyst for the aqueous phase synthesis of bis-(4-hydroxycoumarin-3-vl)methanes. Catal. Lett. 134: 303-308.
- Karimi-Jaberi Z., Nazarifar M. R., Pooladian B., (2012), Tris(hydrogensulfato)boron as a solid heterogeneous catalyst for the rapid synthesis of a,a'-benzylidenebis(4hydroxycoumarin) derivatives. Chin. Chem. Lett. 23: 781-784-787.
- Karmakar B., Nayak A., Banerji J., (2012), Sulfated titania catalyzed water mediated efficient synthesis of dicoumarols a green approach. *Tetrahedron Lett.* 53: 4343-4346.
- Qi X., Xue M. W., Sun X. J., Zhi Y., Zhou J. F., (2014), Microwave-assisted, methanesulfonicacid-catalyzed synthesis of 3,3-(arylmethylene)bis(4-hydroxy-2H-chromen-2-ones). Res. Chem. Intermed. 40: 1187-1192.
- 19. Mehrabi H., Abusaidi H., (2010), Synthesis of *bis*coumarin and 3,4-dihydropyrano-*c*.chromene derivatives catalysed by sodium dodecyl sulfate (SDS) in neat water. *J. Iran. Chem. Soc.* 7: 890-894.
- 20. Sedighi M., Montazeri N., (2015), Synthesis of *bis*coumarin derivatives as biological compounds using cellulose sulfonic acid. *Adv. Studies in Biology.* 7: 89-95.
- Tabatabaeian K., Zanjanchi M. A., Mamaghani M., Dadashi A., (2015), Ultrasonic-assisted ruthenium-catalyzed one-pot synthesis of biscoumarins. J. Adv. Chem. 11: 3532-3539.
- 22. Mahmoodi N. O., Kiyani H., Tabatabaeian K., Zanjanchi M. A., (2009), Photochromic behavior of several new synthesized *bis* 1, 3 diazabicyclo3.1.0.hex 3 enes. *J. Phys. Org. Chem.* 22: 559-567
- Mahmoodi N. O., Kiyani H., Tabatabaeian K., Zanjanchi M. A., (2009), Synthesis and photochromism of 1,3diazabicyclo3.1.0. hex-3-ene phenol rings. *Mendeleev Commun.* 19: 203-205.
- Mahmoodi N. O., Kiyani H., Tabatabaeian K., Zanjanchi M. A., Arvand M., Sharifzadeh B., (2010), NMR structural elucidation and photochromic behavior of new 1,3-diazabicyclo3.1.0.hex-3-ene derivatives. *Russ. J. Org. Chem.* 46: 884-889.
- Mahmoodi N. O., Parvizi J., Sharifzadeh B., Rassa M., (2013), Facile regioselective synthesis of novel bis-thiazole derivatives and their antimicrobial activity. Arch. Pharm. Chem. Life. Sci. 346: 1207-1213.

- Mahmoodi N. O., Rineh A., Abdollahi M., Foroumadi A., Sorkhi M., Shafiee A., (2007), Synthesis, analgesic and antiinflammatory activity of 4-(2-phenoxyphenyl) semicarbazones. Arch. Pharm. Chem. Life. Sci. 340: 409-415.
- 27. Mahmoodi N. O., Safari N., Sharifzadeh B., (2014), One-pot synthesis of novel 2-(thiazol-2-yl)-4,5-dihydropyridazin-3(2H)-one derivatives catalyzed by activated KSF. *Synth. Comm.* 44: 245-250.
- Sharifzadeh B., Mahmoodi N. O., Mamaghani M., Tabatabaeian K., Salimi-Chirani A., Nikokar I., (2013), Facile regioselective synthesis of novel bioactive thiazolyl-pyrazoline derivatives via a three-component reaction and their antimicrobial activity. *Bioorg. Med. Chem. Lett.* 23: 548-551.
- Mahmoodi N. O., Shoja S., Sharifzadeh B., Rassa M., (2014), Regioselective synthesis and antibacterial evaluation of novel bis-pyrimidine derivatives via a three-component reaction. Med. Chem. Res. 23: 1207-1213.
- 30. Mahmoodi N. O., Yazdanbakhsh M. R., Kiyani H., Sharifzadeh B., (2007), Synthesis and photochromic properties of new

- heterocyclic derivatives of 1,3 diazabicyclo3.1.0. hex 3 ene. *J. Chin. Chem. Soc.* 54: 635-641.
- 31. Mahmoodi N. O., Zanjanchi M. A., Kiyani H., (2004), Photochromism of several synthesised 1,3-diazabicyclo 3,1,0.hex-3-ene derivatives. *J. Chem. Res.* 6: 438-440.
- 32. Kun R., Mogyorosi K., Dekany I., (2006), Synthesis and structural and photocatalytic properties of TiO₂/montmorillonite nanocomposites. *Appl. Clay Sci.* 32: 99-110.
- 33. Davoodnia A., (2011), A highly e cient and fast method for the synthesis of biscoumarins using tetrabutylammoniumhexatungstate TBA.₂W₆O₁₉. as green and reusable heterogeneous catalyst. Bull. Korean Chem. Soc. 32: 4286-4290
- 34. Padalkar V., Phatangare K., Takale S., Pisal R., Chaskar A., (2012), Silica supported sodium hydrogen sulfate and indion 190 resin: an e cient and heterogeneous catalyst for facile synthesis of bis-(4-hydroxycoumarin-3-yl) methanes. J. Saudi. Chem. Soc. 56: 2368-2371.